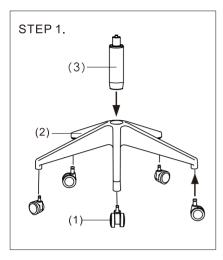
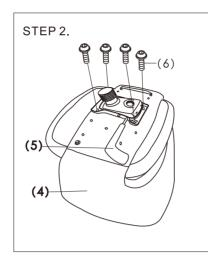
Assembly, Operating & Maintenance Instructions **MELANIE** (Rev.4.0)

Remove all items from the carton. Verify all pieces before assembly.



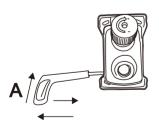






MECHANISM OPERATING INSTRUCTIONS

IMPORTANT NOTE: Do not operate the mechanism levers unless properly seated in the chair.



(A) SEAT HEIGHT ADJUSTMENT: Pull lever up.Release lever

when desired position is reached

(B) BACK TILT ADJUSTMENT: Pull lever out horizontally. Move backrest to tilt. To lock in upright position, push lever in.

(C)TILT TENSION ADJUSTMENT KNOB: Rotate knob clockwise/counterclockwise to adjust tilt tension based on body weight.

PREVENTATIVE MAINTENANCE & WARNING!

- · Use this product only for seating one person at a time.
- · Do not use this chair as a step stool/ladder.
- · Do not sit on any part of the chair except the seat.
- Do not use this chair on uneven floor surfaces. · Do not interfere with the operating of the gas lift.
- · Do not use chair unless all bolts, screws and knobs are tight. At least every six months check all bolts, screws and knobs to ensure they are tight.

PART LIST

| KEY | QTY | DESCRIPTION |
|-----|-----|---------------------------|
| 1. | 5 | Casters |
| 2. | 1 | Chair base |
| 3. | 1 | Gas lift |
| 4. | 1 | Seat/Back Frame |
| 5. | 1 | Mechanism |
| 6. | 4 | Mechanism screws 6MMx20MM |
| 7. | 1 | Allen head tool |

CARE & MAINTENANCE

GENERAL CARE

To maintain the appearance of non-upholstered parts wipe the surface with a clean cloth dampened with a mild detergent solution. Do not remove any parts for separate cleaning.

Do not saturate the fabric or interior with water or other cleaning liquids.

Do not shampoo clean.

Do not clean with hot water extraction machine. Do not clean with drycleaning machine. Protect from direct sunlight, heat and weather.

UPHOLSTERY CARE

Wipe with a clean cloth dampened with a mild upholstery detergent solution. A soft bristle brush may be used to remove ingrained soil

Spot clean as needed.

Treat spills and stains as soon as possible. Persistent stains may require treatment by a professional cleaner. Allow to dry thoroughly before reuse.

Every 6 months, please make sure all bolts, screws and knobs are fully tightened to ensure stability.

If you require assistance with assembly or use, please call Customer Service at 1-866-574-3183.

For full warranty information, please see website www.woodstockmarketing.com

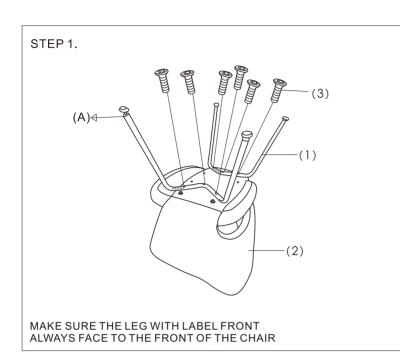
Woodstock www.woodstockmarketing.com

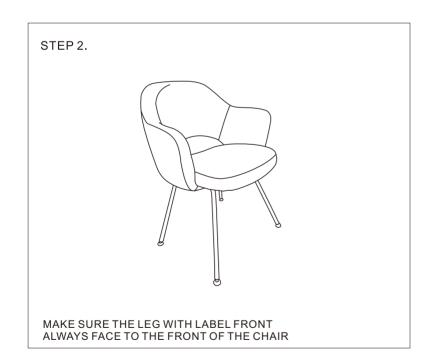
· If any parts are missing, broken, damaged or worn do not use the product until repairs are made using factory authorized parts.

- Dispose of packaging properly.
- · Plastic bag is not a toy.
- Do not use plastic bag as a head covering as it may cause suffocation.
- · Failure to follow these warnings could result in serious injury.

Assembly, Operating & Maintenance Instructions MELANIE (Rev.4.0)

Remove all items from the carton. Verify all pieces before assembly.





PART LIST

| KEY | QTY | DESCRIPTION |
|-----|-----|---------------------------|
| 1. | 2 | Chair legs |
| 2. | 1 | Seat/Back Frame |
| 3. | 6 | Chair leg screws 6MMx35MM |
| 4. | 1 | Allen head tool |
| | | |

CARE & MAINTENANCE

GENERAL CARE

To maintain the appearance of non-upholstered parts wipe the surface with a clean cloth dampened with a mild detergent solution.

Do not remove any parts for separate cleaning. Do not saturate the fabric or interior with water or other cleaning liquids.

Do not shampoo clean.

Do not clean with hot water extraction machine. Do not clean with drycleaning machine. Protect from direct sunlight, heat and weather.

UPHOLSTERY CARE

Wipe with a clean cloth dampened with a mild upholstery detergent solution. A soft bristle brush may be used to remove ingrained soil.

Spot clean as needed.

Treat spills and stains as soon as possible. Persistent stains may require treatment by a professional cleaner. Allow to dry thoroughly before reuse.

Every 6 months, please make sure all bolts,screws and knobs are fully tightened to ensure stability.

If you require assistance with assembly or use, please call Customer Service at 1-866-574-3183.

For full warranty information, please see website www.woodstockmarketing.com

Woodstock www.woodstockmarketing.com

PREVENTATIVE MAINTENANCE & WARNING!

Use this product only for seating one person at a time.

- Do not use this chair as a step stool/ladder.
- Do not sit on any part of the chair except the seat.
- Do not use this chair on uneven floor surfaces.
- Do not use chair unless all bolts, screws and knobs are tight. At least every six months check all bolts, screws and knobs to ensure they are tight.
- If any parts are missing, broken, damaged or worn do not use the product until repairs are made using factory authorized parts.

- Plastic bag is not a toy.
- Do not use plastic bag as a head covering as it may cause suffocation.
- Failure to follow these warnings could result in serious injury.

Dispose of packaging properly.